





CATALOGUE April 2018

#### **TABLE OF CONTENTS**



COMPA	<b>INY</b>
INTROE	DUCTION TO ORBITAL WELDING
PRODU	CTS 5
	· ORBITAL WELDING CONTROLLERS · · · · · 6
	· INVERTERS · · · · · · · · · · · · · · · · · · ·
	· WATER COOLING UNIT · · · · · 11
	· ACCESSORIES FOR STANDARD EQUIPMENT · · · · · · · · · · · · · · · · · · ·
	· ENCLOSED WELD HEADS AND ACCESSORIES · · · · · · · 14
	· OPEN-FRAME WELD HEADS AND ACCESSORIES · · · · · · 18
	TURN TABLE SYSTEM
	· WIRE FEED UNITS
	TUBE-TO-TUBE-SHEET WELD HEADS AND ACCESSORIES
	· COMPATIBLE WITH COMPETITOR POWER SUPPLIES · · · · · · 26
	TUNGSTENS / CHART FOR TUNGSTEN LENGTHS
	· TORCH CONSUMABLES
	- MOBILE WORKSTATION AND ACCESSORIES
	ORBITAL CUTTING SAW AND ACCESSORIES
	TUBE SQUARING SYSTEMS AND AND ACCESSORIES
	PURGING, OXYGEN ANALYSERS, PURGING ACCESSORIES
	PURGE PRESSURE ANALYSER
SERVIC	<b>ES</b> 45
	RENTAL SERVICE, REPAIR SERVICE, FINANCING 46
	· TRAINING·
SPECIA	L OFFER
	• "REPLACEMENT"
	· "ADAPTION AND SERVICE AMI" · · · · · · · · · · · · · · · · · · ·
APPEN	<b>DICES</b>
	· GENERAL WARRANTY TERMS AND GENERAL TERMS AND CONDITIONS OF HIRE·
	GENERAL TERMS AND CONDITIONS 51
	. CHARTS FOR STANDARD THRE OHTSIDE DIAMETERS



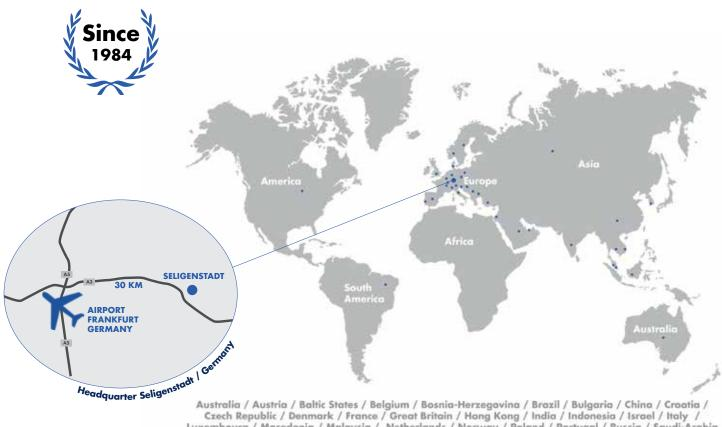
DIN EN ISO 9001 certified

Orbitec was founded in 1984.

Orbitec designs, develops and manufactures orbital welding equipment for domestic hire and sales worldwide.

Orbitec aims to provide high-quality and easy-to-use products at a reasonable price.

Orbitec supplies products and services to industries such as: Pharmaceutical, Biotechnology, Semiconductor, Food & Dairy and Aerospace.



Australia / Austria / Baltic States / Belgium / Bosnia-Herzegovina / Brozil / Bulgaria / China / Croatia / Czech Republic / Denmark / France / Great Britain / Hong Kong / India / Indonesia / Israel / Italy Luxembourg / Macedonia / Malaysia / Netherlands / Norway / Poland / Portugal / Russia / Saudi-Arabia Serbia / Singapur / Stovenia / South Korea / Spain / Sweden / Switzerland / Taiwan / Thailand / Turkey / USA /United Arab Emirates / Vietnam

#### **APPLICATION COMPETENCE**

Especially customers new to buying an Orbital welding system will be initially confronted by a wealth of pertinent questions and problems. It's not all simply done by the "press of a button"!


There are a whole host of conditions that need to be in place, if orbital welding technology is to be used economically. In this respect, Orbitec can provide you with application competence and customer proximity. The quickest reaction times and high availability of products of course go without saying.

#### INTRODUCTION TO ORBITAL WELDING



Orbital welding is a mechanised version of the tungsten inert gas arc welding (TIG) process and is used to weld stationary tube or pipe; the tungsten electrode contained in the weld head rotor rotates or "orbits" around the weld joint circumference.

The TIG process can be either a fusion (autogenous) process in which the edges of the weld joint are heated by the arc and fused together without the addition of filler material to the weld pool. Or filler, usually in the form of a solid wire can be added.



**EXAMPLE: OPEN-FRAME OSW WELD HEAD** 



#### **INNOVATIVE, PRACTICAL AND AFFORDABLE!**

Orbitec's equipment technology is focused on the particular practical needs of its customers, whether they specialise in tube and pipe fabrication or you have a one-off requirement to join tubular components. Key factors on our list of design considerations are safe and easy to use, modular where possible, with a form and construction that reduces manufacturing costs to a minimum.

Because of this philosophy Orbitec has been able to offer practical, robust and easy to use products at price levels not previously available to the Orbital market.

To fulfil all customer requests the current controller TIGTRONIC ORBITAL 4 in conjunction with the TETRIX 200 inverter is now also available as a compact system TIGTRONIC COMPACT.

In 1996 Orbitec developed its forward-looking operator guidance which uses symbols and has programming aids in all requested national languages:

- · Enter tube outside diameter
- · Enter wall thickness
- · Enter weld head code
- Start

#### IT COULD NOT BE SIMPLER!

Our range of OSK weld heads are unique in design – the cable and handle /motor assembly is separate from the weld head itself, so **one handle assembly can run a variety of different sized weld heads.** This concept provides significant cost savings on multiple weld head systems and unmatched flexibility using the same weld heads on different manufacturers' power supplies.

Other products such as oxygen analysers, which are often considered peripheral to the orbital process, but nevertheless key to it's successful application, complement the comprehensive product range available from Orbitec.



**EXAMPLE: ENCLOSED WELD HEADS WITH HANDLE AND CABLE ASSEMBLY** 





# //ORBITAL WELDING CONTROLLERS/INVERTERS

#### DRBITAL WELDING CONTROLLERS

TIGTRONIC BASIC CONTROLLERS



Item number



#### **BASIC 2:**

- OSK OSW **TURN**
- **RBK** (AVC)

#### controller. Can be used with Tetrix 200 or Tetrix 351.

· 5.7" display, fixed · Simple, multilingual operator guidance due to automatic programming of welding parameters: tube outside diameter, wall thickness and weld head code

Low-cost, compact microprocessor-based orbital controller for applications with

open-frame weld heads, enclosed weld heads, tube-to-tube-sheet weld heads and turn tables. The controller is based on our reliable, tried and tested Tigtronic Orbital

· Monitoring of gas- and water-cooling

**TIGTRONIC BASIC 2 CONTROLLER** 

- · Options for 6-level programming, continuous or in step-mode
- · Simple tuning of auto-calculated parameters (individual level or button for overall percentage)
- · Graphic display of the welding progress
- · Real-time monitoring of the welding parameters
- · Integrated daily weld counter (assignment to isometrics and weld joint numbers)
- · Storage of up to 99 welding programmes
- · Data storage of up to 400 actual values
- · Software updates possible
- · Programme for error tracking
- · Option for connecting a remote control (Note: The controller can also be operated using the integrated display)
- · Connections for oxygen analysers
- · Data transfer of set/actual-values as well as welding programmes via **USB** interface
- · Compact and lightweight with outer dimensions of  $(L \times W \times H)$  340  $\times$  295  $\times$  150mm and a weight of only 5.5kg
- · Auto range input voltage 90 260VAC

#### Optional:

- · Cool 50 water cooling unit
- · Upgrade kit AVC

#### Package includes:

- · Controller
- · Power cable
- · Interface cable for controller / power source
- · USB flash drive, 1GB

#### BASIC 3:

- · OSK
- · OSW · TURN
- **ORBIFEED**



### **BASIC 4:**



#### **TIGTRONIC BASIC 3 CONTROLLER**

Specifications as per BASIC 2

· Additional servo PCB for wire feed

#### **TIGTRONIC BASIC 4 CONTROLLER**

Specifications as per BASIC 3

· With special software **only** for tube-to-tube-sheet weld heads RBK

#### Package includes for BASIC 2/3/4:

- · Controller
- Power cable
- · Interface cable for controller / power source
- · USB stick, 1GB

1.3.0200

1.3.0201

#### ORBITAL WELDING CONTROLLERS

TIGTRONIC ORBITAL 4, TIGTRONIC COMPACT



Item number



# The Reliable



- · OSK
- · OSW
- · TURN
- · ORBIFEED
- · RBK
- · (AVC)

#### **TIGTRONIC ORBITAL 4 CONTROLLER**

The 4th generation of our tried-and-tested and reliable standard controller. Can be used with TETRIX 200 or TETRIX 351

- · 5.7" display, collapsible
- Simple, multilingual operator guidance through auto programming of weld schedule parameters: tube outside diameter, wall thickness and weld head code
- · Gas and water cooling monitoring
- · Tacking mode can be activated
- Options for 6 level programming with continuous and step travel modes
- · Simple tuning of auto calculated parameters by individual level or overall percentage
- · The output and wire feed parameters can also be changed during welding
- · Graphic display of the welding progress
- · Real-time monitoring of the welding parameters
- · Integrated weld counter (assignment to isometrics and weld numbers)
- · Storage of up to 99 programmes
- · Storage of up to 400 actual parameters
- Data transfer of weld parameters and programmes via USB interface
- · Software updates possible
- · Diagnostic fault detection system
- Options for connecting a remote control pendant
  (Note: The controller can also be operated without a remote pendant)
- · Connection for oxygen analysers
- · Servo PCB for wire feed
- · Integrated printer
- · Compact and lightweight with outer dimensions (L  $\times$  W  $\times$  H) 405  $\times$  325  $\times$  170mm and a weight of only 6.5kg
- · Auto range input voltage 90 260VAC

#### **Optional:**

- · COOL 50 water cooling unit
- · AVC upgrade kit

#### Package includes:

- · Controller
- · Power cable
- · Connection cable controller / power source
- · USB stick, 1GB

#### **COMPACT SYSTEM TIGTRONIC COMPACT (AUTO RANGE)**

Portable compact system, based on the inverter TETRIX 200 auto range with integrated TIGTRONIC ORBITAL 4 Controller.

Dimensions (L x W x H): 624 x 298 x 480mm

Weight: 24kg

Technical date: as inverter TETRIX 200

#### Package includes:

- · Compact system
- · Power cable
- · USB stick, 1GB

#### **Optional:**

- · COOL 50 water cooling unit, flange mounted
- · Upgrade kit AVC

#### **AVC UPGRADE KIT FOR TIGTRONIC CONTROLLERS**

· Additional integrated AVC card incl. software upgrade for welding in conjunction with wire feed and AVC

1.3.0012

1.3.0205





- · OSK
- · OSW · TURN
- · ORBIFEED
- · RBK
- · (AVC)





#### **DOCUTRONIC 2.2 SOFTWARE FOR DOCUMENTATION**

For all Tigtronic controllers for back-up, administration and processing of the welding joint documentation (setpoint / actual parameter) at the PC in English and 1.3.0207



#### **REMOTE CONTROL ORBICONTROL 3**

8m cable remote control for all orbital controllers

- · Start, downslope and termination of weld sequence
- Travel jog buttonsWire feed jog buttons
- AVC jog buttonsVisual status display

1.3.0030



#### SPARE-PAPER ROLL FOR INTEGRATED PRINTER

Contains 3 Paper Rolls

1.3.0002



#### SPARE-RIBBON CARTRIDGE FOR INTEGRATED PRINTER

Ribbon Cartridge for TIGTRONIC ORBITAL 4 + COMPACT



1.2.0119



**INVERTER TETRIX 200,** control range 5 – 200A / 230V Lightweight, compact inverter power source for TIG manual or orbital welding (automatic detection) in conjunction with all Orbitec controllers.

Optional: COOL 50 water cooling unit.

#### **Technical Data:**

Output DC

Mains voltage AC 1 x 230V
Mains frequency 50 / 60Hz
Power rating 4.4kVA
Generator output 7.5kVA
Current range 5A - 200A

Current duty cycles

25% TIG / MMA
 60% TIG / MMA
 150A
 100% TIG / MMA
 120A
 Weight:

Dimensions (L x W x H)  $475 \times 180 \times 295$ mm

#### Package includes:

- · Inverter
- · Power cable

**INVERTER TETRIX 200 (AUTO RANGE),** control range 5 – 200A / 110 / 230V Same characteristics as TETRIX 200 inverter but input voltage of 115VAC or 230VAC can be used. No switching required as the unit recognises the input voltage and adjusts automatically.

(Note: Maximum output of 150A when used on 115VAC.)

**INVERTER TETRIX 351**, control range 5 – 350A / 400V Mobile inverter power source for TIG manual or orbital welding with built-in cooling system and gas sensor. Can be used with all Orbitec controllers, particular in high-demand applications such as tube-to-tube-sheet.

#### **Technical Data:**

Output DC

Mains voltage 3x400V (-25% -+ 20%)

Mains frequency 50 / 60Hz
Power rating 15kVA
Generator output 20.3kVA
Current range 5A - 350A

Current duty cycles

60% TIG / MMA 350A
 100% TIG / MMA 300A
 Cooling efficiency 1500W
 Water column 35m/5l/min.

Tank capacity 12l Weight 131kg

Dimensions (L x W x H)  $1100 \times 455 \times 1000$ mm

#### Package includes:

- · Inverter
- · Power cable
- · 10l coolant



1.2.0120

1.2.0117



1.2.0118



#### **COOL 50 WATER COOLING UNIT**

Water-cooling unit for application with TETRIX 200 inverter and TIGTRONIC COMPACT in conjunction with water-cooled welding tools.

#### **Technical Data:**

Input voltage 230V AC Cooling system F / IP 23 Weight 16.5kg

610 x 298 x 330mm Dimensions (L x W x H)

Tank capacity approx. 4 35m/5l/min. Water column 1000W (11/min.) Cooling capacity

#### Package includes:

- Water cooling unit
   Connection cable Inverter / water cooling unit
- · 5l coolant

## COOL 50 WATER COOLING UNIT, 115V



Same characteristics as COOL 50 water-cooling unit for input voltage of 115VAC.

1.1.0118

#### ACCESSORIES FOR STANDARD EQUIPMENT

PRESSURE REGULATORS, GAS HOSE, GROUND CABLES



Item number

1.2.0134



The pressure regulator can be tightened 'by hand' without the need for a spanner. It reduces the stored bottle pressure from max. 200bar (on request 300bar) to an outlet pressure adjusted at the flowmeters. The flowmeters are used to set the required flow in I/min.

**Important:** The pressure regulator has a constant outlet pressure of 2.5bar which is necessary to protect the gas flow sensor of the orbital unit.

Twin flowmeter outlet 1 - 16l/min, 3 - 30l/min

Triple flowmeter outlet  $1 - 16l/\min$ ,  $3 - 30l/\min$ ,  $5 - 55l/\min$ 

SPECIAL ARGON PRESSURE REGULATOR twin flowmeters, brass 1.2.0123

SPECIAL PRESSURE REGULATOR with twin flowmeter for H2 gases, brass 1.2.0144



**SPECIAL ARGON PRESSURE REGULATOR** with triple flowmeters, brass

Pressure regulators with different connections and for use with other gas types / mixed or nickel-plated available on request.

GAS HOSE, 3m 1.3.0121




**GROUND CABLE,** 5m, 35mm<sup>2</sup>, up to 300A **1.3.0125** 



**GROUND CABLE,** 5m, 50mm², up to 500A **1.3.0146** 





# //ORBITAL WELDING TOOLS



1.3.4000



Enclosed weld heads provide complete inert gas protection of the full weld bead circumference (an industry requirement for producing welded joints in electro-polished and hygienic applications).

Collets are required for each tube diameter to be welded.

Cold wire feed is not possible.

Welding will be made after preparation of the tube ends to provide a flat, square face.

During welding the weld head remains static, only the rotor carrying the electrode rotates in an 'orbital' motion around the tube (90° saw cut, if necessary square off).

Advantage: Compact size for use in restricted space environments.



#### **MICROFIT WELD HEAD OSK 13 S**



Gas-cooled weld head for applications with extreme narrow space requirements as e.g. in the semiconductor industry. Specially designed to weld micro-fittings. Unique construction, including specifically directed gas routing to improve gas coverage and material selection resulting in a high duty cycle even without water cooling.

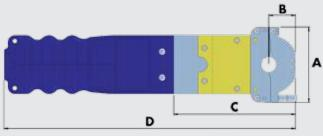
- · Extreme narrow / compact design
- · Simple design allows easy to maintain
- · Handle with control element (start/stop kit with status display)
- · Arc Machines Model 9-500 cassettes will fit too



 Weld head type:
 Tube size Range mm
 inch
 Weight

 OSK 13 S
 OD 3.17 – 12.7mm
 0.125" – 0.500"
 2.4kg

#### Dimension Sheet Enclosed Weld Heads OSK 13 S





Weld head type		A		В	(	3		D		E		F
	mm	inch	mm	inch	mm	inch	mm	inch	mm	inch	mm	inch
OSK 13 S	64	2.520	22.7	0.894	103.3	4.067	277.5	10.925	12	0.472	6	0.236



#### **OSK 13 S MICROFIT CLAMPING CASSETTE**

For welding with extreme narrow space requirements



1.3.4001+Ø

- · Orbitec TCA clamping cassette, width 12mm (0.472inch)
- · Clamping cassette compatible with Arc Machines, model 9-500
- · Cassette can be mounted in either direction (left or right hand)



1.3.2011















## ENCLOSED WELD HEADS OSK CS (Compact Version)

Our latest series of 2 gas-cooled and compact weld heads. They are for smaller outside diameters with a narrow handle for tighter access conditions.

Weld head type:	Field of application mm	inch	Weight	
OSK 21 CS	OD 3.17 – 21.3mm	0.125" - 0.839"	0.8kg	1.0.2820
OSK 38 CS	OD 3.17 – 38.1mm	0.125" - 1.500"	1.3kg	1.0.2920

#### OSK C HANDLE AND CABLE ASSEMBLY, 8m

Consisting of a handle with control element (start/stop with status display), weld head 1.3.2003 interface, motor, gearbox and tacho /encoder unit with 8m long cable.

#### Optional:

#### ADAPTERFLANGE OSK G OR S FOR C OR CS

Advantage: While using the flange the OSK C and CS heads can also get used with the OSK G and S handle and cable assembly.

## WATER-COOLED WELD HEADS OSK CW NEW!



Our new generation of compact weld heads for high duty cycle requirements have watercooled clamp housings and clamping levers.

Both OSK CW weld heads are operated using a sharable handle and cable assembly.

Weld head type:	Tube size Range mm	inch	Weight	
OSK 21 CW	DA 3.17 – 21.3mm	0.125" - 0.839"	1.0kg	1.0.2820W
OSK 38 CW	DA 3.17 – 38.1mm	0.125" – 1.500"	1.4kg	1.0.2920W

Only **one** drive unit is needed for all CW weld heads.

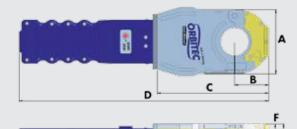
### OSK CW HANDLE AND CABLE ASSEMBLY, 8m NEW!



1.3.2059 Consisting of a handle with control element (start/Stop kit status display), weld head

interface, motor, gearbox and tacho/encoder unit with 8m long cable.

#### Dimension Sheet Enclosed Weld Heads OSK CS and CW



Weld head type		A		В		С		D		E		F
	mm	inch	mm	inch	mm	inch	mm	inch	mm	inch	mm	inch
OSK 21 CS	70	2.756	40	1.575	150	5.906	370	14.567	33	1.299	17,5	0.689
OSK 38 CS	102	4.016	54	2.156	175	6.890	390	15.354	33	1.299	17,5	0.689
OSK 21 CW	70	2.756	39.5	1.555	146	5.748	365.5	14.390	35	1.378	17.5	0.689
OSK 38 CW	102	4.016	54	2.156	177	6.969	396	15.591	35	1.378	17.5	0.689













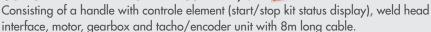
Our latest series of 3 gas-cooled weld heads technical optimized and in an new design covers the tube size ranges from 6mm – 114.3mm / 0.250" - 4.500".

Unique construction and material selection allows a high duty cycle even without water cooling.

The weld heads are one of the narrowest on the market and have a 'quick latch' system for retaining the collets.

Weld head type:	Field of application mm	inch	Weight
OSK 53 S	OD 6 – 53mm	0.250" - 2.087"	2.1kg
OSK 76 S	OD 6 – 76.2mm	0.250" - 3.000"	2.6kg
OSK 115 S	OD 9.53 – 114.3mm	0.375" - 4.500"	3.4kg

## OSK S HANDLE AND CABLE ASSEMBLY, 8m NEW!



Handle and cable assemblies of the OSK G and S heads are interchangeable!

## WATER-COOLED WELD HEADS OSK SW NEW!

For the high duty cycle applications we also offer the gas-cooled S series weld heads in a water-cooled SW-version (the overall width remains unchanged). Full water-cooling of the lower clamp housing. Also available as an upgrade for standard OSK S weld heads.

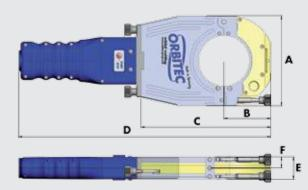
Weld head type:	Field of application mm	inch	Weight	
OSK 53 SW	OD 6 – 53mm	0.250" - 2.087"	2.1kg	1.0.2520W
OSK 76 SW	OD 6 – 76.2mm	0.250" - 3.000"	2.6kg	1.0.2620W
<b>OSK 115 SW</b>	OD 9.53 – 114.3mm	0.375" - 4.500"	3.4kg	1.1.2720W

#### OSK SW HANDLE AND CABLE ASSEMBLY, 8m

Consisting of a handle with controle element (start/stop kit status display), weld head interface, motor, gearbox and tacho/encoder unit with 8m long cable.

Handle and cable assemblies of the OSK GW and SW heads are interchangeable!

#### **Dimension Sheet Enclosed Weld Heads OSK S and SW**



Weld head	eld head A		Weld head A			В		С	ı	D		E		F
	mm	inch	mm	inch	mm	inch	mm	inch	mm	inch	mm	inch		
OSK 53 S / SW	130	5,118	70	2,756	205	8,071	425	16,732	40	1,575	20	0,787		
OSK 76 S / SW	160	6,299	83	3,268	230	9,055	450	17,717	40	1,575	20	0,787		
OSK 115 S / SW	200	7,874	103	4,055	270	10,630	487,5	19,192	40	1,575	20	0,787		



1.0.2520 1.0.2620 1.1.2720

1.3.2057







Immediate availability

We maintain a large stock of collets for all OSK weld heads. 1 set for each outside diameter = 4 collets.

COLLETS FOR OSK 21	1.3.2321 + Ø
COLLETS FOR OSK 38	1.3.2021 + Ø
COLLETS FOR OSK 53	1.3.2521 + Ø
COLLETS FOR OSK 76	1.3.2621 + Ø
COLLETS FOR OSK 115	1.3.2721 + Ø

The standard collet sizes available from stock are listed on page 28. Non-standard sizes and 'specials' are available on request.

HP-COLLETS (OSK 53/76/117) for specific clean welding seams for the semiconductor industry are available on request.



from sizes OSK 53 upward

The maximum coverage of the weld head size is then reduced.



#### **MULTI-POSITION ELECTRODE HOLDER**

from sizes OSK 53 upward

The maximum coverage of the weld head size is then reduced.

MULII-POSITION ELECTRODE HOLDER for fungsten Ø 1.6mm 1 0.063"	
	1.3.3102
MULTI-POSITION ELECTRODE HOLDER for tungsten Ø 2.4mm I 0.094"	1.3.3107

#### **GAS-SHIELD COLLETS**

Gas-shield collets are particularly narrow and have an aluminium base jaw and a gas-shield cover of heat-resistant material for welding fittings, flanges, elbows, etc. In combination with offset or multi-position electrode holders the weld can be completed very close to one side of the weld head. Special wide clamps are available for a more secure fixture on request. Gas-shield collets are available for OSK weld heads size 53 / 76 / 115 (tube size range limited).

Gas-shield base collets and covers (1 set – 2 collets)

<b>GAS-SHIELD BASE COLLETS FOR OSK 53</b>		1.2.3305
<b>GAS-SHIELD BASE COLLETS FOR OSK 76</b>		1.2.3304
GAS-SHIELD BASE COLLETS FOR OSK 11	5	1.2.3303
GAS-SHIELD COVER COLLETS (GRP)	FOR OSK 53	1.2.3308
(adaptation by the customer)	FOR OSK 76	1.2.3307
, , ,	FOR OSK 115	1.2.3306
GAS-SHIELD COVER COLLETS (GRP)	FOR OSK 53	1.2.3309
(prefabricated with through hole)	FOR OSK 76	1.2.3310
,,	FOR OSK 115	1.2.3311

















The open-frame weld head locates one side of the weld joint. During welding, a gas or water cooled torch and cable assembly rotates around the tube or pipe.

Some advantages of open-frame weld heads:

- · Robust construction
- · Ease of handling
- · Option to add wire feed
- · No 'size specific' collets required, each weld head will accommodate its full tube/pipe OD size range as supplied
- · 90° tilting torch bracket

#### **OSW WELD HEADS**

A selection of 4 weld heads to cover the size range from 8mm to 168.3mm OD.



Weld Head:	Tube Size Range mm	inch	Weight	
OSW 40	OD 8 – 40mm	0.394" - 1.575"	2kg	1.3.1001
OSW 80	OD 10 – 76.2mm	0.394" - 3.000"	3kg	1.3.1101
OSW 115	OD 20 - 114.3mm	0.787" - 4.500"	4.5kg	1.3.1201
OSW 170	OD 40 – 168.3mm	1.575" – 6.626"	6.5kg	1.3.1301



#### Package includes:

- · Weld head
- · Integrated start/stop-button at the handle
- · Clamp 'shoes'
- · Torch bracket
- · Mechanical arc gap adjusting screw

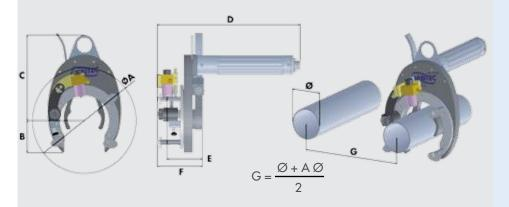


Angular gear complete for OSW on request.









Weld head	Ø A		Ø A			В		С		D		E		F
	mm	inch	mm	inch	mm	inch	mm	inch	mm	inch	mm	inch		
OSW 40	120	4.724	40	1.575	145	5.709	310	12.205	81	3.189	91	3.583		
OSW 80	210	8.268	64	2.520	171	6.732	290	11.417	69	2.717	91	3.583		
OSW 115	243	9.567	90	3.543	210	8.268	290	11.417	69	2.717	91	3.583		
OSW 170	310	12.205	134	5.276	266	10.472	290	11.417	69	2.717	91	3.583		





The OSZ weld heads were developed for welding larger pipe diameters with a thinner wall thickness, with or without wire feed, with a gas-cooled or water-cooled torch hose.

Special design feature: Enclosed gear ring system

#### **WELD HEAD OSZ**

Weld head type:	Tube Size Range mm	inch	Weight	
OSZ 275	OD 88.9 – 273mm	3.500" - 9.331"	16kg	1.2.1401
OSZ 325	OD 168.3 – 323.9mm	6.626" – 12.750"	18kg	1.2.1501

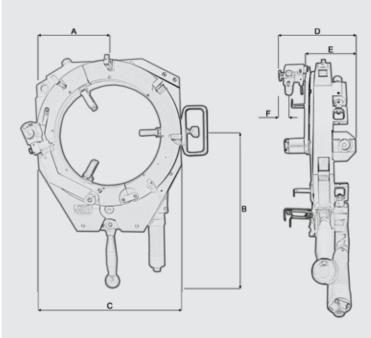


### Package includes:

- · Weld head
- · Clamp 'shoes'
- · Standard OSZ torch bracket
- · Mechanical arc gap adjusting screw

#### **Dimension Sheet OSZ 325 Open-frame Orbital Weld Heads**

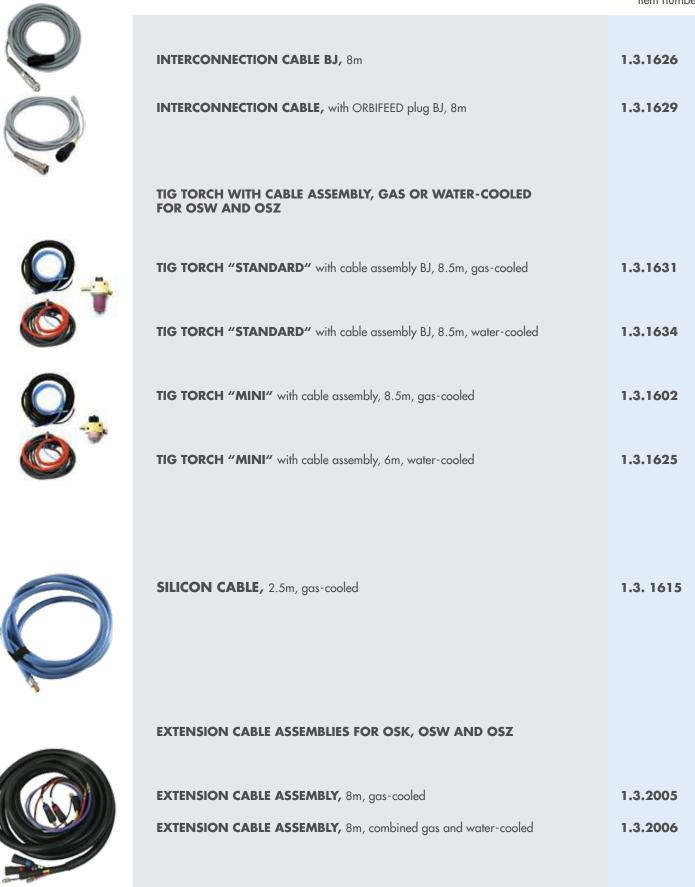




Weld head OSZ 275	A	В	С	D	E	F
mm	220	420	380	150	78	19(12)
inch	8.661	16.535	14.961	5.905	3.071	0.748 (0.472)

Weld head OSZ 325	A	В	С	D	E	F
mm	255	450	450	150	78	19(12)
inch	10.039	17.717	17.717	5.906	3.071	0.748 (0.472)







_	TIG TORCH BRACKET (isolator)	
	TORCH BRACKET OSW "MINI"	1.3.1617
	TORCH BRACKET OSW "MINI" 45°, MULTI-POSITION	1.3.1609
	TORCH BRACKET, MULTI-POSITION FOR OSW 80-170	1.3.1635
	TORCH BRACKET OSZ "STANDARD"	1.3.1627
	TORCH BRACKET OSZ 90°, MULTI-POSITION  Package includes:     Torch bracket     Arc gap adjusting screw with ceramic ball     Torch clamping screw     Stainless steel thread insert	1.3.1628
	HIGH-FLEX MANUAL TIG HOSE PACKAGE SR 9, 8m, gas-cooled  · High-Flex cable assembly · Same spare parts as OSW/OSZ · Plug, 5 poles	1.3.1909



1.2.1801



TURN 300 TURN TABLE SYSTEM, complete with accessories Turn table system, particularly suitable for non-orbital ready components at higher quantities. Can be connected to all Orbitec controllers.

- · Hollow shaft OD 70mm (e. g. for purging components through the centre)
- · Quick-change TIG torch system
- · Bit tilted to any angle 90°
- · High quality three-jaw chuck

#### **Technical Data:**

Max. load 300N

0° – 90°, infinitely adjustable Swivel range

Current transmission Max. 300A

min. mm / max. mm min. inch / max. inch Chucking range 50mm / 230mm 1.970" / 9.060" Inner 0.394" / 4.720" 10mm / 120mm Outer

Weight 69kg

Optional also with cold wire feed and AVC in conjunction with the TIGTRONIC controllers and the AVC upgrade kit.

#### Package includes:

- · Turn table system incl. console
- · 2 sets of jaw chucks
- · Bedplate with assorted fixings and pivoting plate
- · Multi-positional torch arm for infinite adjustment of torch position
- · TIG torch bracket
- · Cable for connection to Tigtronic controller with Orbifeed plug
- · Chuck key
- · Ground cable



**CABLE ASSEMBLY TURN 300** 1.2.1814 4m, gas-cooled

**CABLE ASSEMBLY TURN 300** 1.2.1815 4m, water-cooled



#### **UPGRADE KITS FOR TURN 300 TURN TABLE SYSTEM**



TORCH HOLDER WITH CROSS-SLIDE FOR FINE ADJUSTMENT 1.2.1853 (50mm travelling distance)



#### **AVC UPGRADE KIT TURN 300** 1.2.1810



#### Package includes: · AVC motor/gear unit incl. mounting

· Cross-slide

**WIRE CONSOLE TURN 300** 

1.2.1852



1.3.1701

1.3.1702















#### **ORBIFEED EXTERNAL WIRE FEED UNITS**

Compact and lightweight wire feed unit mounted in a Peli case for 5kg (ORBIFEED 5) and 15kg (ORBIFEED 15) standard spools.

**EXTERNAL WIRE FEED UNIT ORBIFEED 5,** for 5kg – spools

**EXTERNAL WIRE FEED UNIT ORBIFEED 15,** for 15kg - spools

**Orbifeed 5 Technical Data:** Motor voltage and power 24V DC, 6W Weight approx. 7kg Dimensions (L x W x H) 406 x 330 x 174mm Wire spools Standard spools 5kg Wire outside diameter 0.8 / 1.0mm

**Orbifeed 15** 24V DC, 6W approx. 8kg 525 x 436 x 217mm Standard spools 5 and 15kg 0.8 / 1.0mm

#### Package includes:

- · Water-resistant and dust-proof Peli case
- · Four roller drive mechanism
- · Delivery hose with inlet and outlet nozzles
- · Torch bracket for wire feed on OSW / OSZ / TURN
- · Interconnecting cables wire feed unit / controller

SPARE DELIVERY HOSE FOR ORBIFEED, complete, 4.5m SPARE DELIVERY HOSE FOR ORBIFEED, complete, without teflon hose, 4.5m	1.3.1706 1.3.1719
SPARE DELIVERY HOSE TEFLON FOR ORBIFEED 4.7m	1.3.1712
SPARE WIRE INLET NOZZLE	1.3.1704
SPARE WIRE OUTLET NOOZLE (Wire Ø 0.8 - 1.0mm) SPARE WIRE OUTLET NOOZLE (Wire Ø 0.8mm)	1.3.1705 1.3.1720
TORCH BRACKETS FOR WIRE FEED, complete Can be fitted to TIG torch OSW/OSZ	
TORCH BRACKET FOR WIRE FEED OSW 80-170 "STANDARD", OSZ INTERNAL TORCH BRACKET FOR WIRE FEED OSZ "STANDARD", OSW 80-170 INTERNAL TORCH BRACKET FOR WIRE FEED OSW 40	1.3.1708 1.3.1709 1.3.1710

SPARE TORCH BRACKET GFP OSW 80-170 "STANDARD", OSZ INTERNAL 1.0.1630 SPARE TORCH BRACKET GFP OSZ "STANDARD", OSW 80-170 INTERNAL 1.0.1638 **SPARE TORCH BRACKET GFP OSW 40** 1.0.1619

SPARE TORCH BRACKET ALU, OSW 80-170, OSZ **SPARE TORCH BRACKET ALU, OSW 40** 

1.0.1634

1.0.1639



1.2.3503

1.2.3504

1.2.3501

1.2.3502

1.2.3628



With tube-to-tube-sheet weld heads the reproducible welding of tubes to tube-sheets is possible at a constantly high quality, with and without an external wire. The tubes to be welded can be flush with the tube-sheet, offset, protrude or in the rear sheet.

The RBK 20 is an easy-to-use and lightweight tube-to-tube-sheet weld head with a water-cooled torch. The optional cold wire feed is static at the head, i.e. does not turn.

RBK 20 WELD HEAD without wire feed, incl. cable assembly, 8m

RBK 20 WELD HEAD with wire feed, incl. cable assembly, 8m

RBK 16 is a tube-to-tube-sheet weld head for high demands with a completely water-cooled machine body and torch. The RBK 16 has in comparison to the RBK 20 a modified and very comfortable torch adjustment, at which the tripod or the support ring does not turn. The optional cold wire device rotates dynamically with the head. The RBK 16 is available with AVC upon request or with corresponding lances for rear tube-sheet welding.

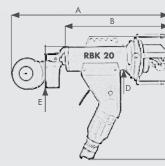
RBK 16 WELD HEAD without wire feed, incl. cable assembly, 8m

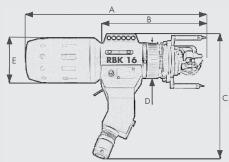
**RBK 16 WELD HEAD** with wire feed, incl. cable assembly, 8m

RBK 16 WELD HEAD with wire feed and AVC, incl. cable assembly, 8m

С

#### **Dimension Sheet for RBK Weld Heads**





Weld head	A			В		С	9	Ø D	Q	ĎΕ
	mm	inch	mm	inch	mm	inch	mm	inch	mm	inch
RBK 20	500	19.685	330	12.992	400	15.748	80	3.150	130	5.118
RBK 16	490	19.291	290	11.417	390	15.354	100	3.937	130	5.118

TECHNICAL	DAT	۸.	
Field of applic			
Field of applic			/C
Max. welding			
Wire motor			
Rotation speed	1		
Wire coil			
Wire diameter			
Weight (withou	ut wii	re feed)	
Weight (with v	vire f	eed)	
Weight (with A	WC)		

#### **RBK 20 RBK 16**

ID 9.8 - 78mm / 0.385"-3.070" ID 9.8 - 78mm ID 10 - 100mm / 0.393"-3.937" 200A 200A 24V DC Tacho 24V DC Tacho Max. 5rpm Max. 5rpm 1kg, dia. 100mm 1kg, dia. 100mm 0.6 - 1.2mm 0.6 - 1.2mm 8kg 5kg 6kg

10kg 11kg

#### Package includes:

- · RBK weld head
- · Water-cooled cable assembly
- Three-point support (support ring optional)
- · Torch equipment
- · Tool kit

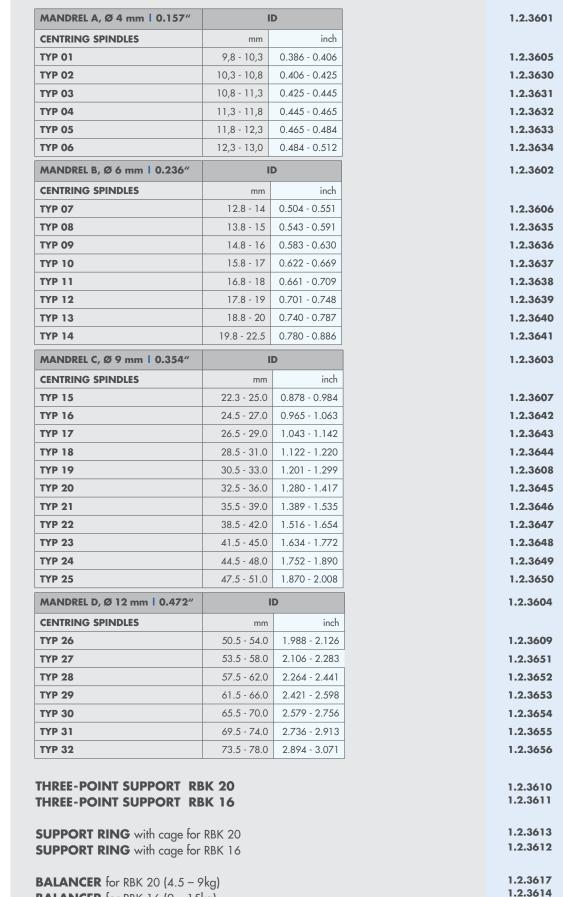




#### Centring spindles



Mandrel









**BALANCER** for RBK 16 (9 – 15kg)

#### COMPATIBLE WITH COMPETITOR POWER SUPPLIES

ARC MACHINES, POLYSOUDE, ORBITALUM, ...



Item number



Solutions to operate Orbitec weld heads in combination with other manufacture equipment, e.g. AMI, Polysoude and Orbitalum are available. To some extend other manufacturer weld heads can also get connected to Orbitec welding systems. The matching adaptations are available for purchase and rental.

Adaptations for other weld heads are available on request.

#### **ARC MACHINES**

OSK S HANDLE AND CABLE ASSEMBLY, Version AMI, 8m	1.3.5313
OSK SW HANDLE AND CABLE ASSEMBLY, Version AMI, 8m	1.3.5314
OSK C HANDLE AND CABLE ASSEMBLY, Version AMI, 8m	1.3.5311
OSK CW HANDLE AND CABLE ASSEMBLY, Version AMI, 8m	1.3.5315



#### **POLYSOUDE**

ADAPTOR FOR ORBITEC OSK WELD HEAD, Gas-cooled on Polysoude	1.3.5301
ADAPTOR FOR ORBITEC OSK WELD HEAD, Water-cooled on Polysoude	1.3.5302
ADAPTOR FOR ORBITEC OSW WELD HEAD, Gas-cooled on Polysoude	1.3.5303
ADAPTOR FOR ORBITEC OSW WELD HEAD, Water-cooled on Polysoude	1.3.5304
ADAPTER POLYSOUDE WELD HEAD ON ORBITEC	1.3.5309



#### **ORBITALUM**

ADAPTATION ORBITEC OSK WELD HEAD, Gas-cooled on Orbitalum incl. Remote Control Pendant, 8m	1.3.5305
ADAPTATION ORBITEC OSK WELD HEAD, Water-cooled on Orbitalum incl. Remote Control Pendant, 8m	1.3.5306
Adaptations of other weld heads are available on request.	

Adaptations of other manufacture equipment are available on request.



SuperArc: Precision ground tungsten for repeatable high-quality orbital welds. Reduce your costs by using disposable tungsten because manual sharpening costs time and money. Standard quality WC 20 to DIN EN ISO 6848.

#### Sizes for all ORBITEC weld heads depending on the tube outer diameter Ø Tip Diameter Grinding 🔏 Lenath

1,0 mm	All lengths available	0.1mm	18°
1.6mm	All lengths available	0.2mm	18°
2.4mm	All lengths available	0.4mm	30°

TUNGSTEN SUPERARC Ø 1,0MM NEW! **TUNGSTEN SUPERARC Ø 1.6MM TUNGSTEN SUPERARC Ø 2.4MM** 

1.2.0202 + Length 1.2.0200 + Length 1.2.0201 + Length

WELD HEA	\D	OSK	13 S*	OSK	21 C/CS	OSK	38 C/CS	OSK	53 S/SW	OSK	76 S/SW	OSK	115 S/SV
Tube	OD Ø						Tungste	n leng	th				
mm	inch	mm	inch	mm	inch	mm	inch	mm	inch	mm	inch	mm	inch
3.17	0.125	14	0.551	26	1.024	40	1.575						
6.00	0.236	12	0.472	25	0.984	39	1.535	48	1.889				
6.35	0.250	12	0.472	25	0.984	39	1.535	47	1.850				
8.00	0.315	11	0.433	24	0.945	38	1.496	47	1.850				
9.53	0.375	10	0.394	23	0.906	37	1.457	46	1.811	62	2.441	82	3.228
10.00	0.394	10	0.392	23	0.906	37	1.457	46	1.811	62	2.441	82	3.228
10.20	0.402	10	0.392	22	0.866	36	1.417	45	1.771	61	2.402	81	3.189
12.00	0.472	9	0.354	22	0.866	36	1.417	45	1.771	61	2.402	81	3.189
12.70	0.500	9	0.354	21	0.827	35	1.378	44	1.732	60	2.362	80	3.150
13.00	0.512			21	0.827	35	1.378	44	1.732	60	2.362	80	3.150
13.50	0.531			21	0.827	35	1.378	44	1.732	60	2.362	80	3.150
15.88	0.625			20	0.787	34	1.339	43	1.692	59	2.323	79	3.110
16.00	0.630			20	0.787	34	1.339	43	1.692	59	2.323	79	3.110
17.20	0.677			19	0.748	33	1.299	42	1.653	58	2.283	78	3.071
18.00	0.709			18	0.709	32	1.260	41	1.614	57	2.244	77	3.031
19.00	0.748			17	0.669	31	1.220	40	1.574	56	2.205	76	2.992
19.05	0.750			17	0.669	31	1.220	40	1.574	56	2.205	76	2.992
20.00	0.787			17	0.669	31	1.220	40	1.574	56	2.205	76	2.992
21.30	0.839			16	0.630	30	1.181	39	1.535	55	2.165	75	2.953
22.00	0.866			10	0.000	30	1.181	39	1.535	55	2.165	75	2.953
23.00	0.906					29	1.142	38	1.496	54	2.126	74	2.913
25.40	1.000					28	1.102	37	1.456	53	2.087	73	2.874
26.90	1.059					27	1.063	36	1.417	52	2.047	72	2.835
28.00	1.102					27	1.063	36	1417	52	2.047	72	2.835
29.00	1.142					26	1.003	35	1.377	51	2.008	71	2.795
30.00	1.142					26	1.024	35	1.377	51	2.008	71	2.79
33.70	1.327					24	0.945	33	1.299	49	1.929	69	2.793
35.00	1.378					23	0.906	32	1.259	49	1.929	68	2.677
38.10	1.500					21	0.900	31	1.220	46	1.811	66	2.598
	1.575					21	0.02/	30	1.181	46	1.811	66	2.598
40.00						-		29		_			
41.00	1.614							28	1.141	45 44	1.772	65 64	2.559
42.40	1.669							27	1.102	44	1.732	63	2.320
44.50	1.752					-				-			
48.30	1.902							25 24	0.984	41	1.614	61	2.402
50.80	2.000							24		40		60	
51.00	2.008							24	0.944	40	1.575		2.362
52.00	2.047							23	0.944	39	1.575	60 59	2.362
53.00	2.087							23	0.905	39	1.535 1.535	59	2.323
54.00	2.126									35		55	
60.30	2.374										1.378		2.165
63.50	2.500									34	1.339	54 51	2.126
70.00	2.756									_	1.220		2.008
76.10	2.996									27	1.063	47	1.850
76.20	3.000									27	1.063	47	1.850
85.00	3.346											43	1.693
88.90	3.500											41	1.614
101.60	4.000											35	1.378
104.00	4.094											34	1.339
108.00	4.252											32	1.260
114.30	4.500											28	1.102

**Tungsten lengths for:** 

open-frame weld heads OSW 40: 20 – 35mm | 0.787" - 1.378" open-frame weld heads OSW 80 – 170, OSZ: 35 - 50mm | 1.378" - 1.968" tube-to-tube-sheet weld heads RBK: 35 – 46mm | 1.378" - 1.811"

\* For the OSK 13S are just diameter 1.0mm tungsten applicable.



Non-Standard length are available on request.





BACK CAPS BACK CAP OSW, OSZ BACK CAP TURN BACK CAP MANUAL TORCH	1.3.1147 1.2.1817 1.3.1910
CLAMP SLEEVE OSW 40 Ø 1.6mm, for Gas-cooled Torch, length 16mm CLAMP SLEEVE OSW 40 Ø 2.4mm, for Gas-cooled Torch, length 16mm CLAMP SLEEVE OSW 40 Ø 1.6mm, for Water-cooled Torch, length 17mm CLAMP SLEEVE OSW 40 Ø 2.4mm, for Water-cooled Torch, length 17mm CLAMP SLEEVE OSW 80 – 170, OSZ, RBK, Manual torch Ø 1.6mm CLAMP SLEEVE OSW 80 – 170, OSZ, RBK, Manual torch Ø 2.4mm CLAMP SLEEVE TURN Ø 1.6mm CLAMP SLEEVE TURN Ø 2.4mm	1.0.1616 1.0.1623 1.0.1640 1.0.1641 1.0.1626 1.0.1627 1.2.1818 1.2.1819
TEFLON TORCH INSOLATORS TEFLON TORCH INSOLATOR OSW 40 TEFLON TORCH INSOLATOR OSW, OSZ TEFLON TORCH INSOLATOR TURN, Manual torch TEFLON TORCH INSOLATOR RBK	1.0.1618 1.0.1629 1.2.1820 1.2.3661
GAS LENSES GAS LENS OSW 40 Ø 1.6mm GAS LENS OSW 40 Ø 2.4mm GAS LENS OSW 80 – 170, OSZ, TURN, Manual torch Ø 1.6mm GAS LENS OSW 80 – 170, OSZ, TURN, Manual torch Ø 2.4mm GAS LENS RBK Ø 1.6mm GAS LENS RBK Ø 2.4mm	1.0.1620 1.0.1624 1.0.1631 1.0.1632 1.2.3658 1.2.3659
GAS CUPS GAS CUP Mini, OSW 40 GAS CUP Size 8, OSW 80 – 170, OSZ, TURN GAS CUP Size 5 (fillet weld) RBK GAS CUP Size 6, manual torch	1.3.1046 1.3.1146 1.2.3660 1.3.1911
STRIKING AIDS / HF-SPIRALS STRIKING AID / HF-SPIRAL TURN (150mm length, Ø 15mm) STRIKING AID / HF-SPIRAL TURN (150mm length, Ø 19mm) STRIKING AID / HF-SPIRAL RBK (50mm length, Ø 15mm) STRIKING AID / HF-SPIRAL RBK (50mm length, Ø 19mm)	1.2.1803 1.2.1804 1.1.3508 1.1.3509
TORCH EQUIPMENT OSW / OSZ  SPARE PARTS BOX for TIG torch "Standard" Ø 1.6mm  SPARE PARTS BOX for TIG torch "Standard" Ø 2.4mm  SPARE PARTS BOX for TIG torch "Mini" Ø 1.6mm  SPARE PARTS BOX for TIG torch "Mini" Ø 2.4mm	1.3.1621 1.3.1622 1.3.1623 1.3.1624
Package includes:  1 back cap  1 clamp sleeve Ø 1.6 or 2.4mm  1 teflon torch isolator  1 gas lens Ø 1.6 or 2.4mm  1 gas cup	





Your business card: The Orbital-Workstation

#### **MOBILE ORBITAL WORKSTATION**

1.2.0128

- · Accessory power outlet (European plugs) fitted in the workstation. 5 x 230V, 10A (not suitable for the power source)
- · 2 x Ø160mm locking swivel wheels
- · 2 x Ø280mm heavy duty rubber tired wheels
- · Adjustable gas bottle bracket with high level fixing chain
- · High-quality powder-coated finish
- · Formed and welded stainless steel work top
- · Pull-out platform for oxygen analyser
- · Fixings for bench vice with 'V' block
- · Holder for open-frame weld head
- · Holder for enclosed weld head
- · Holder for manual TIG-Torch
- · Continuously adjustable controller holder for TIGTRONIC ORBITAL 4 and BASIC 2/3/4
- · Footprint for inverter, water cooling unit, etc.

Dimensions (excluding brackets): (L x W x H): 1110 x 710 x 850mm Weight: unloaded approx. 70kg



Optional:

**ADAPTER PLATE** for TIGTRONIC COMPACT

1.2.0147



OSK 13 S FIXTURE FOR WORK BENCH NEW!



### MOBILE WORKSTATION

**ACCESSORIES** 



Item number



### **BENCH VICE, NICKEL-PLATED**

Parallel bench vice size 100 suitable for use in cleanroom

1.2.0132

1.2.0129

1.2.0133

1.3.0133



For securing tubes when tacking before welding

· Electro-plated aluminium



**V BLOCK** for mini fitting OD 6 - 6.35mm 0.236" - 0.250" 1.2.0141

**V BLOCK** for mini fitting OD 8 - 10mm 0.315" - 0.394" 1.2.0142

**V BLOCK** for mini fitting OD 12 - 13.5mm 0.472" - 0.531" 1.2.0143



#### **V BLOCKS FOR LARGER TUBE DIAMETERS**

**V BLOCK** OD 5 – 30mm | 0.236" - 1.181" 1.2.0130

**V BLOCK** OD 10 – 65mm | 0.394" - 2.559" 1.2.0131

**V BLOCK** OD 20 – 115mm | 0.787" - 4.528"



#### **TOOL KIT**

#### Package includes:

· Nine-piece ball-ended allen key set

- · Feeler gauge (21 blade)
- · Tweezers
- · Slotted screwdriver
- · Carrying case



#### TOOL KIT OSK 13S Package includes:



· Sixe-piece ball-ended allen key set

- · Feeler gauge (13 blade)
- · Tweezers
- · Varrious slotted screwdriver
- · Carrying case



TELESCOPE MIRROR SET (Ø 24 mm, 30 mm, 40mm) Incl. electronical Torch for inspection and Carrying case

1.1.4132





# //SAWS/TUBE SQUARING DEVICES





#### **CUTTING SAW ORS**

A precise 90° cut is essential for orbital welding joint preparation.

- · Portable lightweight unit
- · Flash-free square cut
- · 2 cast aluminium clamping jaws
- · Multiple clamping points on the tube OD provides deformation-free clamping
- · For cutting thin-walled tubes and elbows
- · Saw blade located close to the clamps to provide an optimal cut even with small tube diameters
- · Blade position indicator
- · Precise scale to enable correct cutting depth

**CUTTING SAW ORS 115** (OD 5 – 120mm)

1.2.4503

1.1.4503

1.2.4510

1.3.4520 1.3.4522

1.3.4521 1.3.4523



#### **Technical Data:**

OD 5 - 120mm | 0.196" - 4.724" Size range

Wall thickness 0.5 - 5 mm

Electric drive Single-phase AC motor Main voltage (input) 220/230VAC (50/60Hz)

1100W /5.1A Power

Protection class

Built-in electronic variable cutting speed 20 - 360RPM

30kg

#### Package includes:

- · Orbital saw and drive unit
- · 1 saw blade
- · Tool set
- · 1 bottle of lubricant oil
- · Transportation box with inlay (600x800x600mm)



STAND FOR CUTTING SAWS ORS



(OD 5 - 120 mm)

Saws for other dimensions are available on request.







**SAW BLADE STANDARD** for wall thickness 1 – 3mm, Ø 68mm, 72 teeth, uncoated **SAW BLADE PREMIUM** for wall thickness 1 – 3mm, Ø 68mm, 72 teeth, coated

**SAW BLADE STANDARD** for wall thickness 2.5 – 7mm, Ø 68 mm, 44 teeth, uncoated **SAW BLADE PREMIUM** for wall thickness 2.5 – 7mm, Ø 68 mm, 44 teeth, coated

Standard saw blades are recommendable for unalloyed and alloyed steel and Premium for TI, Duplex and Inconel.

SAW BLADE AND LUBRICANT OIL 250ml bottle



CUTTING BLOCKS, quick lock system	DN	mm	
	10	12	1.1.4601
For locking no tools needed	15	18	1.1.4602
· Save and quick clamping at site	20	22	1.1.4603
<ul> <li>Angular kerf for a precise cutting of tubes</li> <li>Saw blades up to 1 mm applicable</li> </ul>	25	28	1.1.4604
Made of high quality hardened tool steel	32	34	1.1.4605
Made of flight quality flatached loof steel	40	40	1.1.4606
	50	52	1.1.4607
	65	70	1.1.4608
CUTTING BLOCKS DIN 11850/RANGE 1	80	85	1.1.4609
	100	104	1.1.4610
	125	129	1.1.4611
	150	154	1.1.4612
	200	204	1.1.4613
	200	204	1111-1010
	DN	mm	
	10	13	1.1.4614
	15	19	1.1.4615
CUTTING BLOCKS DIN 11850/RANGE 2	20	23	1.1.4616
dorinto beodito bilt 11030/ KAROL 2	25	29	1.1.4617
		30	1.1.4642
	32	35	1.1.4618
	40	41	1.1.4619
	50	53	1.1.4620
	30	1	1.11.4020
		inch	
		1/4"	1.1.4645
		1/2"	1.1.4640
		3/8"	1.1.4646
		3/4	1.1.4641
		1"	1.1.4621
CUTTING BLOCKS INCH		1 1/4"	1.1.4622
		1 1/2"	1.1.4623
		2"	1.1.4624
		2 1/2"	1.1.4625
		3"	1.1.4626
		3 1/2"	1.1.4627
		4"	1.1.4628
		5"	1.1.4649
		6"	1.1.4650
			1111-1000
		mm	
		13.5	1.1.4629
		17.2	1.1.4630
		21.3	1.1.4631
		26.9	1.1.4632
CUTTING BLOCKS ISO		33.7	1.1.4633
		42.4	1.1.4634
		48.3	1.1.4635
		60.3	1.1.4636
		76.0	1.1.4637
		88.9	1.1.4638
Other sizes on request.		114.3	1.1.4639
		139.7	1.1.4647
		168.3	1.1.4648





1.3.4101



Tube squaring systems are available for precise weld preparation, an essential ingredient for producing high-quality welds.

TUBE SQUARING SYSTEM PLANFIX 40 (OD 3 – 40mm)

The PLANFIX 40 is a handy, high-performance, battery-powered tube squaring system.

**Technical Data:** 

OD 3 - 40mm | 0.368" - 1.575" Tube size range

Max. wall thickness 3.0mm Weight 3.9kg

Feed with scale division

**Technical Data Drive Unit:** 

Motor and transmission unit Fein ASCM14 14V DC Voltage Power (battery) 4.0Ah

Speed ranges 0 - 420 / 0 - 1250 / 0 - 1850rpm

**Technical Data Battery Charger:** 

Battery charger **ALG 50** 

220/230VAC (50/60Hz) Mains voltage (input)

Output voltage 10.8-18V Power 75W/3.5A Charging time 70min

Package includes:

· Drive unit, tool hub and tube clamping mechanism

· 2 rechargeable lithium ion batteries

· Battery charger

· Tool set

· 1 facing tool bit

TUBE SQUARING SYSTEM PLANFIX 40, 115V NEW!

(OD 3 - 40mm)

1.1.4101



#### **SPECIAL TRANSPORTATION BOX**

with inlet for PLANFIX 40 and accessories Dust- and moisture-proof

1.2.4103



#### **PLANFIX 40 COLLETS**

1 set for each outside diameter = 2 collets. Additionally the OSK 38 weld head collets are compatible  $1.3.4102 + \emptyset$ 



1.2.4005



### TUBE SQUARING SYSTEM PLANFIX 115 (OD 9.53 – 114.3mm)

The PLANFIX 115 is a high-performance lightweight tube squaring system with a high torque worm gear transmission and electric drive unit.

#### **Technical Data:**

Tube size range OD 9.53 - 114.3mm | 0.375" - 4.500"

Wall thickness max. 3.0mm

Electric drive Single-phase AC motor Main voltage (input) 220/230VAC (50/60Hz)

Power 1100W / 5.1A

Protection class  $\parallel$ 

0 - 144rpm Built-in electronic variable cutting speed Weight 12.5kg

Feed with scale

#### Package includes:

- · Drive unit, tool hub and tube clamping mechanism
- · Tool set
- · 1 facing tool bit

# TUBE SQUARING SYSTEM PLANFIX 115, 115V

(OD 9.53 - 114.3mm)



1.1.4005



#### TRANSPORTATION BOX

with inlet for PLANFIX 115 and accessories

1.2.4006

1.3.4007 + Ø



#### **PLANFIX 115 COLLETS**

1 set for each outside diameter = 2 collets

Additionally the OSK 115 weld head collets are compatible.



#### FACING TOOL BITS (TIC COATED), for squaring

for PLANFIX 40 and PLANFIX 115

1.2.4114

Facing tool bits for chamfering 30° and 37.5° are available on request.

### **TUBE SQUARING DEVICES**

**ADDITIVES** 



Item number

		Item number
	UNIVERSAL DEBURRING TOOL SET (7 PARTS) OD 3 – 16mm   0.118" - 0.630"	1.2.4125
-	ID BURR REMOVING TOOL WITH NOZZLE	1.2.4122
- Kenn	ID BURR REMOVING TOOL WITH THREE-EDGE SUPPORT	1.2.4123
introduced in	OD BURR REMOVING TOOL	1.2.4124
	BOXED DEBURRING TOOL KIT (3 PARTS)	1.2.4120
	UNIVERSAL DEBURRING TOOL, Ø 10 − 54m   0.394" - 2.126"	1.2.4121
	FOR WELDING SEAM CLEANING:	
	ABRASIVE PAD ROLL, SUPER FINE, role 10m   393.701", 115mm wide   4.528"	1.1.4125
	POLISHING DISC SC 80 WP, Ø 150mm   5.905"	1.1.4126
	POLISHING DISC ARBOUR	1.1.4127
-		





# //PURGING



Precise purging is essential for controlling weld quality, particularly when welding high-alloy, corrosion-resistant materials that are highly sensitive to oxygen in the welding process.


Our oxygen analysers can be connected to our controllers for monitoring ID purge quality as part of the programmed weld schedule parameters (except Oxy Smart).

Values measured during welding will also be recorded as part of the weld data recording facility. The maximum oxygen value (in ppm) is entered in the controller (typically < 20ppm). Welding will not commence until the measured value drops below the programmed threshold.


The analysers are calibrated to measure in the for welding relvant range below 30ppm up to +/- 2ppm precise.

Since oxidation starts at around 30ppm analysers with values displayed as a percentage are not recommended  $\rightarrow 0.1\% = 1,000$ ppm!

## **Examples of ppm vs oxidation levels:**



**7ppm 0.0007** %



27ppm 0.0027 %



500ppm 0.05 %

OXY 2



Item number

1.2.5001



#### **OXY 2 OXYGEN ANALYSER** incl. accessories

For inert gases

· For mixed gases containing hydrogen

· Measuring cell made of zirconium oxide (maintenance-free)

· Interface for communication with our orbital controllers



#### **Technical Data:**

Measuring range  $5 - 999 \text{ppm O}_2$ Operating temperature  $0 - 45^{\circ}$  Celsius

Measuring accuracy +/- 0.3mV (EMK Sensor)

Stabilisation time 10 – 15min.

Response time approx. 2 seconds for changes

Dimensions (H x W x L) 140mm x 210mm x 225mm without handle

Mains voltage 230V AC / 110VAC adjustable

Heating cycle load approx. 200VA Standard load approx. 40VA

## Package includes:

- · Oxygen analyser
- · Power cable
- · Hose set, 3m incl. filter and stainless steel probe
- · Calibration certificate
- · Simple plastic case



#### **Optional:**

#### **SPECIAL TRANSPORTATION CASE FOR OXY 2**

with inlet for OXY 2 and accessories Dust- and moisture-proof 1.2.5043

1.3.5011



### **COM-CABLE OXY 2 FOR COMMUNICATION AND DOCUMENTATION**

**COM-CABLE** for connection to controllers TIGTRONIC BASIC 2-4

COM-CABLE OXY 2 for connection to controllers TIGTRONIC ORBITAL 4 and COMPACT

**OXY SMART** 



Item number



#### **OXY SMART OXYGEN ANALYSER** incl. accessories

- · Battery powered device
- · For inert gases
- · For mixed gases with hydrogen (max. 10%)
- · Measuring cell made of zirconium oxide (maintenance free), long lifetime through intelligent software
- · Robust for use at site (protective frame out of rubber)
- Dust- and moisture-proof, also for use around high humidity
- · Intuitive operator guidance through symbols
- · Coloured enlighten display
- · Battery indicator
- · Fault indication in case of error

## **Technical Data - Analyser:**

Measuring range  $5-999 \text{ppm O}_2$ Dimensions (L x W x H)  $160 \text{mm} \times 80 \text{mm} \times 35 \text{mm}$ 

Weight 0.35kg Supply voltage 12V

Charging cable 100-240V with various adapter plugs
Battery life 9h using lithium ion technology



## Package includes:

- · Oxygen analyser
- · Charging cable with various adapter plugs for worldwide use
- · Hose set, 1 m, incl. filter and stainless steel probe
- · Calibration certificate
- · Plastic case with inlay

1.2.5004



Item number







- · Simple menu navigation
- · For inert gases and mixed gases containing hydrogen
- · Measuring cell made of zirconium oxide (maintenance-free)
- · Large high resolution touch screen panel
- · Graphic display of measured values
- · SD card interface for storing documentation
- · User adjustable alarm limits and thresholds
- · Audible key tones and alarms
- · Colour display for figures outside setpoint values
- · Interface for communication with our orbital controllers
- · Software updates possible
- · Multi language
- · Bluetooth compatible
- · Multirange 90 260V

#### **Technical Data:**

5ppm -21% O<sub>2</sub> Measuring range Ambient temperature 0 – 45° Celsius +/- 0.3mV (EMK sensor) Measuring accuracy Stabilisation time 10 - 15min approx. 2 seconds for changes Response time Dimensions (L x W x H) 190mm x 270mm x 55mm Mains voltage Multirange 90 - 260V AC approx. 40VA Heating cycle load Standard load approx. 20VA



- Oxygen analyser
- · Power cable
- · Hose set, 3m incl. filter and stainless steel probe
- · Calibration certificate
- · Simple plastic case









#### Or SP

wit Dυ

SP

SP

1.2.5050

Pptional: PECIAL TRANSPORTATION BOX FOR OXY 3 ith inlet for OXY 3 and accessories ust- and moisture-proof	1.2.5051
OM-CABLE OXY 3 for communication and documentation	
OM-CABLE OXY 3 for connection to controllers TIGTRONIC BASIC 2-4	1.3.5007
OM-CABLE OXY 3 for connection OXY 3 to controllers TIGTRONIC ORBITAL 4 and COMPACT	1.3.5052
PARE PLASTIC HOSE for OXY 2 / OXY 3, m, with particle filter and stainless steel probe	1.3.5014
PARE PLASTIC HOSE for OXY SMART, m, particle filter and stainless steel probe	1.3.5016
PARE FILTER	1.3.5015



Item number











PURGE HOSE with ball valve, 8m	1.3.0126
--------------------------------	----------

**ALUMINIUM ADHESIVE TAPE ROLL** 50 x 0.09mm, roll 55m 1.1.4129

#### **PURGE BUNGS**

- · Conical
- · Hole: Ø 6mm | 0.236"
- · Material: silicon, clear
- · Heat resistant up to 250°C

Purge bungs for ID				
mm	inch			
10.5 - 14.5	0.413 - 0.571			
12.5 - 16.5	0.492 - 0.650			
14.0 - 18.0	0.551 - 0.709			
18.0 - 24.0	0.709 - 0.945			
23.0 - 29.0	0.906 - 1.142			
26.0 - 32.0	1.024 - 1.260			
29.0 - 35.0	1.142 - 1.378			
31.0 - 38.0	1.220 - 1.496			
36.0 - 44.0	1.417 - 1.732			
41.0 - 49.0	1.614 - 1.929			
47.0 - 55.0	1.850 - 2.165			
50.5 - 59.5	1.988 - 2.343			
56.0 - 65.0	2.205 - 2.559			
60.0 - 70.0	2.362 - 2.756			
64.5 - 75.5	2.539 - 2.972			
71.0 - 83.0	2.795 - 3.268			
79.0 - 92.0	3.110 - 3.622			
87.0 - 100.0	3.425 - 3.937			
94.0 - 107.0	3.701 - 4.213			

PURGE BUNGS SET	NEW:
For ID 10.5 - 49mm / 0.	413" - 1.929" (10 x 2 Bungs) in a Case

<b>PURGE BUNGS SET</b>	NEW!
For ID 47 - 107mm / 1.	.850" - 4.213" (9 x 2 Bungs) in a Case

1.3.5510 1.3.5512 1.3.5514 1.3.5518 1.3.5523 1.3.5526 1.3.5529 1.3.5531 1.3.5536 1.3.5541 1.3.5547 1.3.5550 1.3.5556 1.3.5560 1.3.5564 1.3.5571 1.3.5579 1.3.5587 1.3.5594



Item number



#### **FLEXIBLE PURGE DAM**

- · Gas and time saving · Heat resistant up to 340°C
- · Applicable in all positions
- · Simple pull through elbows possible

### SC PROFI SUPPLIED WITH 2 DISCS (340°C), FLEXIBLE CONNECTION WITH **RECTUS NIPPLE TYPE 21**

Туре	Connection	ID (mm)	ID (inch)	
SC Profi Ø 17mm		13 – 16	0.512" - 0.630"	1.1.6017
SC Profi Ø 21mm	80mm spring	16 – 20	0.630" - 0.787"	1.1.6021
SC Profi Ø 24mm	connection	18 – 23	0.709" - 0.906"	1.1.6024
SC Profi Ø 30mm		23 – 29	0.906" - 1.141"	1.1.6030
SC Profi Ø 39mm		29 – 38	1.141" - 1.496"	1.1.6039
SC Profi Ø 45mm		36 – 43	1.417" - 1.693"	1.1.6045
SC Profi Ø 57mm	100 (1	42 – 53	1.654" - 2.087"	1.1.6057
SC Profi Ø 60mm	120mm flex connection	45 – 58	1.772" - 2.283"	1.1.6060
SC Profi Ø 70mm	Connection	55 – 67	2.165" - 2.638"	1.1.6070
SC Profi Ø 82mm		68 – 80	2.677" - 3.150"	1.1.6082
SC Profi Ø 95mm		79 – 92	3.110" - 3.622"	1.1.6095
SC Profi Ø 117mm	150mm flex	98 – 114	3.858" - 4.488"	1.1.6117
SC Profi Ø 145mm	connection	120 – 136	4.724" - 5.354"	1.1.6145
SC Profi Ø 176mm		150 – 168	5.905" - 6.614"	1.1.6176
SC Profi Ø 182mm		155 – 170	6.102" - 6.693"	1.1.6182
SC Profi Ø 220mm	250mm flex	190 – 205	7.480" - 8.070"	1.1.6220
SC Profi Ø 231mm	connection	195 – 215	7.677" - 8.464"	1.1.6231











Туре	ID (mm)	ID (inch)	
WS Plus Purge Dam 8" (340°C)	180 - 215	7.086" - 8.465"	1.1.6180
WS Plus Purge Dam 9" (340°C)	215 - 240	8.465" - 9.449"	1.1.6215
WS Plus Purge Dam 10" (340°C)	240 - 265	9.449" - 10.433"	1.1.6240
WS Plus Purge Dam 11" (340°C)	265 - 290	10.433" - 11.417"	1.1.6265
WS Plus Purge Dam 12" (340°C)	290 - 315	11.417" - 12.402"	1.1.6290
WS Plus Purge Dam 13" (340° C)	315 - 330	12.402" - 12.992"	1.1.6315

Other purge dams are available on request.

PULL ROPE, 10m, (insulated) with carabiner

**CONNECTION FOR FLEXIBLE PURGE DAM / PURGE HOSE** OD 6mm

Measurement connection for purge dam to Oxy (from SC Profi Ø 57mm) available upon request.

43

1.1.6232

1.1.6234

PPA 2500



Item number



#### **PURGE PRESSURE ANALYSER PPA 2500**

1.3.5200

The PPA 2500 purge pressure analyser is used for setting an monitoring the ID purge pressure. It replaces the analogue Magnahelic devices traditionally used for applying the ID pressure balancing technique used for producing high-quality "controlled profile" welds on small diameter applications. The connection with the TIGTRONIC ORBITAL 4 and TIGTRONIC COMPACT controllers enables documentation.

## **Technical Data:**

Input voltage 24V (via the controller)

Measuring range

calibrated 0 - 2500Pa Weight 0.6kg

41mm x 80mm x 160mm Dimensions (L x W x H)

## Package includes:

- Purge Pressure Analyser
- Sampling Hose
- 6mm T-fitting
- Calibration certificate
- Plastic box



#### **RENTAL SERVICE - USE INSTEAD OF INVEST**

All Orbitec orbital welding equipment is available for hire at competetive prices.

### Some of the advantages of hiring:

- · Multiple systems available as required
- · Fixed prices for 'end of hire' return servicing
- · Reliable basis for cost calculation
- · No investment risk
- · High availability in multiple combinations

#### Your business card on site: The Orbital-Workstation

Mobile workstation provided free of charge when hiring a complete system.



Complete systems with mobile workstations are sent by us in special containers.



#### **Purchase option: Your benefit**

If you decide to purchase the system within 4 weeks of the end of the rental period, we will deduct the rental costs up to 30 calendar days from the purchase price.

#### **REPAIR AND MAINTENANCE**

A quick and reliable repair and maintenance service is a matter of course. Our comprehensive rental service helps to bypass the downtimes of devices.

## **HIRE PURCHASE / LEASING**

We are happy to provide you with ...

- · a hire purchase over 3, 6 or 12 months
- · a leasing offer via our leasing partner.

#### **HELP WITH CONTRACTING OUT**

If you would prefer to contract out the 'orbital welding' of your application, we are happy to recommend one of our many customers who are equipped with appropriate equipment, qualified procedures and personnel, who can provide this service.





Excellent welding results are achievable with most orbital equipment available on the market today, good operator training is essential to achieve the most from your equipment and Orbitec offers training courses to suit all equipment and application combinations.

Training is delivered by our experienced orbital engineers; we can provide standard and application tailored courses at our facility which is equipped with all the necessary equipment and accessories.

All courses include a high degree of practical 'hands on' use. Application of the process with supporting literature and one-to-one instruction included as required.



## Some topics covered in one of our courses:

- · Explanation of the process
- · Process technology, examples of various manufacturers' products
- · Welding gases
- · Weld joint preparation
- · Purging techniques
- · Creating a weld schedule
- · Equipment set-up and operation
- · Welding with various equipment and material combinations
- · Weld schedule development
- · Material related issues
- · Weld acceptance criteria
- · Main focus on costumer preference



# SPECIAL OFFER "REPLACEMENT"

ORBITEC offers a part exchange scheme for replacement of aging or obsolete orbital equipment such as AMI, Polysoude or Orbitalum.

Please contact your nearest ORBITEC partner!







## GENERAL TERMS AND CONDITIONS OF WARRANTY AND OF HIRE



#### **GENERAL TERMS AND CONDITIONS OF WARRANTY**

A warranty period of 24 months in a one-shift operation is provided with Orbitec equipment. However, batteries, measuring cells, gas level monitors and wearing parts are not covered under warranty. The warranty period commences at the time of transfer (in the case of shipment it commences when the goods leave our factory). During this period Orbitec guarantees all products against material and manufacturing defects:

- · Fault investigation free of charge
- · Replacement of defective parts free of charge (except consumable parts)
- · Professional repair service free of charge
- Defects caused by inappropriate treatment or use of spare parts not supplied by
   Orbitec will not be covered by this guarantee



All work covered by guarantee will be performed at the Orbitec facility in Seligenstadt/Germany. All costs for transportation of goods to/from Seligenstadt to be covered by the customer.

The guarantee is void if the equipment has been subject to interference or where repair has been attempted by unauthorised persons.

These terms are additional to the legal guarantee regulations.

#### **GENERAL TERMS AND CONDITIONS OF HIRE**

#### 1. General

These terms and conditions also apply to future business transactions conducted between the contracting parties. These General Terms & Conditions of Hire apply exclusively. The General Terms & Conditions of Business of the customer are only valid if the supplier has expressly approved their validity in writing.

#### 2. Period of rent

The period of rent is calculated according to full calendar days. The period of rent commences upon dispatch of the equipment to the place of use and ends when the equipment is returned to the lessor. There is no minimum rental period.

#### 3. Dispatch and transfer of risk

The equipment is dispatched at the expense of the lessee using normal shipping methods, unless the lessee has expressly stipulated a certain shipping method. The cost of transport insurance is borne by the lessee. The transfer of risk commences upon pick-up or collection of the equipment from the lessor and ceases upon return of the equipment to the lessor.

#### 4. Use of the rental property

The rented equipment remains the property of the lessor. The lessee must use the equipment with care, adhere to all obligations related to the possession, use and preservation of the rental property, and comply with the lessor's recommendations for maintenance, support and use. Any necessary repairs arising from improper use shall be invoiced to the lessee separately. The status and repair report from the lessor forms the basis of the invoice and is made available to the lessee.

#### 5. Liability and guarantee

To the exclusion of other claims, the lessor is responsible for the functional operation of the rented equipment at the time of the transfer of risk in the following way: If the rented equipment has a fault at the time of the transfer of risk, which voids its capability for the contractual use or reduces its scope of use amounting to its invalidation, the lessor can at his own discretion eliminate the fault, replace the faulty equipment or rescind the contract. The rental price is reduced accordingly for the duration of the fault. For damage arising from the use of the rental object by the lessee, the lessor is only liable if this is based on a fault existing at the time of transfer of risk. The liability extends to the cost of repairs to the amount of the rental price claim of the lessor, with which any subsequent claim for damages must be invoiced. Furthermore, any resulting claims from the lessee, in particular for damages, are excluded. Cases of fatal or serious personal injury and damage to health are exempt from the limitation of liability clause.

#### 6. Liability of the lessee

The lessee is liable to the lessor for all damage arising from the non-intended and improper use of the rental object. Furthermore, the lessee shall bear the costs of any claims for accidental destruction, accidental damage, as well as theft. The lessee is obligated to insure the rental property against loss and/or damage. In the case of complete damage, the lessee must provide the replacement value.

#### 7. Third party rights

The lessee must keep the rental property exempt from all charges, demands and liens from third parties. He is obligated to immediately inform the lessor, by making available all necessary documents, if, during the period of the rental agreement, the rental property is subject to a lien or any other such charge by third parties. The lessee shall bear all costs necessary to cancel any such third party intervention.

#### 8. Payment

The rental price is due immediately upon receipt of the invoice and payable without deductions.

#### 9. Return of the rental property

The lessee must return, at his own risk and expense, the rented equipment immediately upon expiry of the period of rent to the lessor.

#### 10. Deposit

The less or reserves the right to charge a deposit. The deposit is payable before the rental property has been transferred and is returned to the lessor once the rental objects have been returned or is charged against any unpaid invoice.

#### 11. Final provisions

Verbal supplementary agreements are null and void. Any amendments made to this contract are required in writing. Should one clause of this contract not be legally effective, the validity of the other clauses remains unaffected. Incidentally, the General Terms & Conditions of Business of the lessor apply, in addition to the terms and conditions stated herein.



#### **General Terms & Conditions of Business**

These terms and conditions also apply to future business transactions conducted between the contracting parties. These General Terms and Conditions of Business apply exclusively. The General Terms and Conditions of Business of the purchaser are only valid if the supplier has expressly approved their validity in writing.

Final specification of services
 The aspects of this specification of services provide a comprehensive and conclusive definition of the delivery item.

 Correct and punctual deliveries
 The contract is concluded under the reservation of correct and punctual delivery by the supplier. [The contractor must immediately inform the principal of the non-availability of the delivery item and in the case of rescission the contractor must be reimbursed the equivalent amount immediately.]

4. Payment conditions and supplementary performance Payment is due in full upon delivery or acceptance. The principal is, without additional declarations from the seller, in default 14 days after the due date for payment if he has not paid. In the case of the presence of defects, the principal is not entitled to retain possession of the goods, unless the delivery was evidently faulty or the principal is clearly entitled to the right to decline acceptance of the work; in such cases, the principal is only entitled to the right to decline acceptance of the work; in such cases, the principal is only entitled to retain possession if the retained amount covers to a reasonable extent the defects and any foreseeable costs for subsequent performance (in particular the costs for eliminating the fault). The principal is not entitled to assert claims and rights for defects if he has not made any payments due and the amount due (including any payments made) covers to a reasonable extent the value of the delivery, with faults, or the work.

#### Reservation of proprietary rights

- (1) The delivery item obligations to the principal. remains the property of the contractor until fulfilment of all contractual
- (2) During the period of reservation of proprietary rights, the principal is prohibited from taking out a lien or assigning the item as security. Further disposal is only permitted to distributors in the ordinary course of business and subject to the conditions that payment of the equivalent value for the delivery item is made to the principal. The principal must also agree with the purchaser that the purchaser only
- acquires the proprietary rights upon this payment.
  (3) The principal is allowed to process the delivery item or combine it with other objects. The processing or combination (hereinafter referred to collectively as "processing" and with regard to the delivery item: "processed") occurs when an object is designated as a "new item" following the processing of an existing item. The principal stores the new item for the contractor with the due care
- and prudence of an ordinary business.

  In the event of processing with other objects not belonging to the contractor, the contractor is entitled to co-ownership of the new item for the amount of the share, which results from the proportion of the value of the processed or combined delivery item to the value of the other processed goods at the time of processing. If the principal acquires sole ownership of the new item, both the principal and contractor agree that the principal shall grant the contractor co-ownership of the new item for the proportion of the value of the processed delivery item to the other processed goods at the time of processing.
- (4) In the case of disposal of the delivery item or the new item, the principal hereby assigns his rights for further disposal against the purchaser to the contractor by way of security, without the need for further declarations. The assignation also includes outstanding balance claims. The assignation is only applicable for the amount that corresponds to the price of the delivery item invoiced
- assignation is only applicable for the amount that corresponds to the price of the delivery item invoiced by the contractor. The part of the balance assigned to the contractor is to be satisfied prior-ranking.

  (5) If the principal combines the delivery item or the new item with moveable objects, he, without the need for further declarations, also assigns his claim, which is due to him as payment for the connection, to the contractor, with all ancillary rights by way of security for the amount in proportion of the value of the delivery item or new item to the other combined goods at the time of the combination.

  (6) Except for revocation, the principal is authorised to forfeit the assigned debts. The principal shall immediately forward the payments for the assigned debts for the amount of the secured debt to the contractor. In the event of reasonable cause, in particular delay in payment, cessation of payments, initiation of insolvency proceedings, act of protest or reasonable evidence for excess indebtedness or threatened payment incapacity, the contractor is entitled to revoke the forfeiture authorisation of the principal. In addition, the contractor can, after a prior warning of notifying the debtor of the assignment or of utilizing the assigned claims, and demand that the principal notify the customer of the assignment, utilize the assigned claims, and demand that the principal notify the customer of the assignment.
- assignment.

  (7) In the case of establishing prima facie evidence, the principal must provide the contractor with the necessary information and documents for the assertion of his rights against the customer.

  (8) For charges, seizures or other dispositions or intervention by third parties, the principal must immediately inform the contractor thereof.
- (9) Where the realizable value of all security rights, to which the contractor is entitled, exceeds the amount of all secured claims by more than 10%, the contractor at the request of the principal can approve a partial release of the security; the contractor has the choice between the various security
- (10) In the event of contractual breaches by the principal, in particular late payment, the contractor is entitled to demand without notice the withdrawal of the delivery item or new item and / or rescind the contract; the principal is obliged to surrender the item. The demand for the return of a delivery item or new item does not constitute cancellation of the contract by the contractor unless expressly stated.

6. No liability for damages from distributors

The seller is not liable for material damage of the delivery which he procured from third parties and distributed to the customer unchanged; the liability for intent and gross negligence remains unaffected.

The liability for defects does not apply to insignificant deviations from the agreed conditions or to minor impairments to usability

 Choice of supplementary performance
 The contractor is entitled to choose between remedial and replacement options in all cases. If the subsequent performance fails, then the principal has the right to reduce or, at his own discretion, rescind the contract.

[This does not affect the rights of the principal in accordance with the statutory provisions and conditions of this contract to demand damages in place of performance.]

#### Number of improvement attempts

S. Namber on improvement attempts if the principal demands damages in place of performance or even self-remedy of defects, this isonly provided after the second attempt at repairing the item fails. The statutory provisions regarding the dispensability of setting a grace period shall remain unaffected.

#### Expenses for supplementary performance

The expenses necessary for the purposes of subsequent performance shall be borne by the principal; if higher expenses are incurred as the deliveries or services in question are to be transported to a location other than that of the subsidiary of the principal, unless this is in the course of correct and

#### Liability (without delay of delivery / impossibility)

- (1) The contractor is liable in cases of intent or gross negligence of the contractor or an agent or agents in accordance with statutory provisions. In addition, the contractor is liable only under the Product Liability Act in cases of loss of life, limb or health or because of culpable violation of essential contractual obligations. The claim for damages for the breach of significant contractual obligations is, however, restricted to the contractual foreseeable damage. The liability of the contractor in cases of gross negligence is also restricted to contractual foreseeable damage, if none of the exceptions mentioned in Clause 2, of Para. 1 are present.
- (2) The liability for damages caused by the delivery item to legal interests of the principal, e.g. damage to other matters, is, however, fully excluded. This does not apply in cases of intent or gross negligence or injury to life, limb or health.

  (3)The aforementioned provisions in paragraphs 1 and 2 extend to damages in addition to performance
- and compensation in place of performance, regardless of the cause of action, in particular because of defects, breach of obligations arising from the debt ratio or tort actions. They also apply to claims to cover expenses. The liability for delay is determined in accordance with paragraph 12. However, the liability for impossibility is covered under paragraph 13.
- (4) A change in the burden of proof to the detriment of the principal is not connected to the above

#### Liability in the case of delayed delivery

- 12. Liability in the case or userayou devivery

  (1) If non-observance of time periods is due to force majeure, for example, mobilisation, war, riot or
  similar events, e.g., strike or lockout, the time periods shall be extended accordingly.

  (2) The contractor is liable for delay in performance of services in cases of intent or gross negligence
  on his part or on the part of an agent or agents in accordance with statutory provisions. The liability of
  the contractor in cases of gross negligence is restricted, however, to contractual foreseeable damage, if none of the exceptions stated in clause 5 of this provision are present. Furthermore, the liability of the contractor due to delayed performance for damages, in addition to performance, and in place of performance, is restricted to 5% of the value of deliveries / services. Additional claims by the principal, even after expiry of a deadline to the contractor, for performance, are excluded. The aforementioned restrictions do not apply to liability for injury to life, limb or health. A change in the burden of proof to the detriment of the principal is not connected to the above-mentioned regulations.

13. Liability in the case of impossibility
The contractor is liable for the impossibility of delivery in cases of intent or gross negligence of the contractor or an agent or agents in accordance with statutory provisions. The liability of the contractor is in cases of gross negligence limited to contractual, foreseeable damage, if no exceptions are present that are stated in clause 5. In addition, the contractor's liability for damages due to impossibility and for compensation for expenses is restricted to 10% of the value of deliveries / services. Additional claims by the principal due to impossibility of delivery are excluded. This limitation shall not apply in cases of intent, gross negligence or injury to life, limb or health. The right of the principal to rescind the contract remains unaffected. A change in the burden of proof to the detriment of the principal is not connected with the above regulations

#### Right to withdraw from the contract

The principal may only, within the framework of the statutory provisions of the contract, withdraw from the contract if the contractor has performed a contractual breach; in the event of defects, however, the statutory conditions remain effective. In the event of contractual breaches, the principal must declare within an appropriate timeframe at the request of the contractor whether he is withdrawing from the contract due to contractual breach or he insists on the delivery

#### Limitation of actions

- 15. Limitation of actions
  (1) The limitation of actions for claims and assertion of rights due to defects in deliveries / services, regardless of the cause in law, is one year for new items and barred for used items. This does not apply, however, for the cases specified in § 479 S. 1 of the German Civil Code (BGB) (Right of recourse). The time periods stated in clause 2 are subject to a limitation period of three years.
  (2) Statute-barred or limitation regulations in accordance with S. 1 also apply to all claims for damages against contractors who are connected to the damage regardless of the cause of action of the claim. Insofar as claims for damages of any type arise against contractors who are not connected to the damage, the limitation period stated in § 1 S. 1 applies.
  (3) The limitation period regulations in accordance with S. 1 and S. 2 apply with the following provisions:

- provisions:
  a) The limitation periods in general do not apply in the case of intent.
  b) The limitation periods also do not apply if the contractor intentionally misrepresented the defects by silence or if the contractor took out a guarantee for the conditions of the deliveries / services. If the contractor intentionally misrepresents the defects, then in place of the limitation periods listed in S. 1, the statutory limitation applicable to fraudulent intent apply [§ 438 S. 1 No. 3 (other deliveries) and § 634a S. 1 No. 1 German Civil Code (BGB) (Manufacture / Maintenance / Anage of an item or Planning / Monitoring Services) and No. 3 (other services)] to the exclusion of the period extension for fraudulent intent in accordance with §§ 438 S. 3 or 634 a S, 3 German Civil Code (BGB)),if no other exception is present in accordance with this S. 3.
  c) The limitation periods apply to claims for damages and not to cases of injury to life, limb or health, infringement of freedom, claims for product liability, gross negligence or breach of other significant contractual duties.
- significant contractual duties.

  (4) The period of limitation for all daims commences upon delivery of the items and for services
- upon acceptance.
- (5) Insofar as nothing else is expressly agreed, the statutory terms and conditions on the commencement of the limitation period, suspension of the statute of limitations, the suspension and recommencement of periods remain unaffected.
- A change of the burden of proof to the detriment of the principal is not connected with the aforementioned regulations.

## Recourse to contractor in accordance with § 478 of the German Civil Code (BGB)

Recourse to the purchaser against the seller in accordance with § 478 German Civil Code (BGB) (Recourse to the Contractor) only exists if the purchaser has not come to any agreements with the seller resulting from the legal defects claims.

#### Part performance

Part performances are permitted insofar as they are considered just and reasonable by the purchaser. Offsetting

The purchaser can only offset such claims that are undisputed and final

#### Place of jurisdiction

The sole place of jurisdiction for all disputes arising from this contract is the residence of the contractor, if the contracting partner of the contractor is the purchaser.

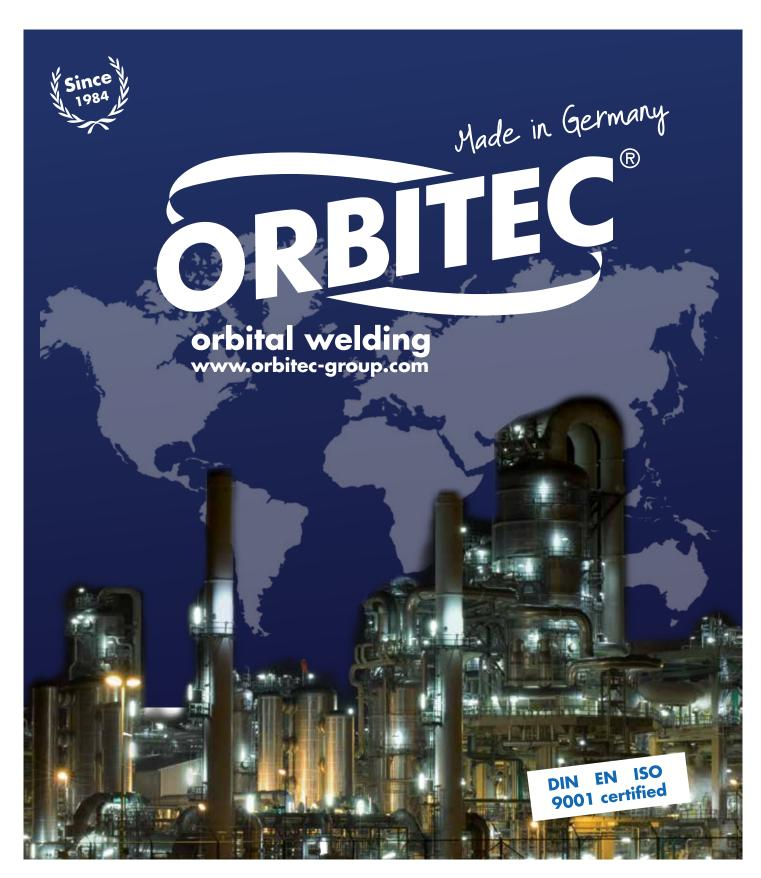
This contract is governed by the law of the Federal Republic of Germany to the exclusion of the United Nations Convention on Contracts for the International Sale of Goods.



Nominal Diameter	DIN	ISO	inch	OD (mm)	OD (inch)
DN	DIN 11850	EN ISO 1127	ASME	OD (mm)	OD (Inch)
				3.17	0.125
				6.00	0.236
			1/4″	6.35	0.250
	6			8.00	0.315
			3/8″	9.53	0.375
	8			10.00	0.394
		10.2		10.20	0.402
				12.00	0.472
			1/2"	12.70	0.500
	10			13.00	0.512
8		13.5		13.50	0.531
				15.88	0.625
				16.00	0.630
10		17.2		17.20	0.677
				18.00	0.709
	15			19.00	0.748
			3/4"	19.05	0.750
				20.00	0.787
15		21.3		21.30	0.839
				22.00	0.866
	20			23.00	0.906
			1"	25.40	1.000
20		26.9		26.90	1.059
				28.00	1.102
	25			29.00	1.142
				30.00	1.181
25		33.7		33.70	1.327
	32			35.00	1.378
			1 1/2"	38.10	1.500
				40.00	1.575
	40			41.00	1.614
32		42.4		42.40	1.669
				44.50	1,752
40		48.3		48.30	1.902
			2"	50.80	2.000
				51.00	2.008
				52.00	2.047
	50			53.00	2.087
				54.00	2.126
50		60.3		60.30	2.374
			2 1/2"	63.50	2.500
	65			70.00	2.756
65		76.1		76.10	2.996
			3″	76.20	3.000
	80			85.00	3.346
80		88.9	4	88.90	3.500
			4"	101.60	4.000
	100			104.00	4.094
100				108.00	4.252
100		114.3		114.30	4.500
			5"	127.00	5.000
105	125			129.00	5.079
125		139.7		139.70	5.500
			6"	152.40	6.000
	150			154.00	6.063
				165.10	6.500
150		168.3		168.30	6.626
				177.80	7.000
				190.50	7.500
	200			204.00	8.031
200		219.1		219.10	8.626

Standard collets available from stock for enclosed OSK weld heads.

None standard length are available on request.



## **HEADQUARTER:**

Orbitec GmbH
Willi-Brehm-Straße 8
D-63500 Seligenstadt / Germany
Phone: +49 (0) 6182 / 78 69 3 - 0
Fax: +49 (0) 6182 / 78 69 3 - 10

E-Mail: info@orbitec-group.com Web: www.orbitec-group.com



YOUR LOCAL REPRESENTATIVE: